NNF - Copenhagen Visualizing, analyzing and presenting grant reporting data and the results offunding Rasmus Lund Jensen Head of Data, Senior Impact Lead NNF - Impact novo nordisk fonden

The NNF's two objectives:

Corporate purpose

• To provide a stable basis for the commercial and research activities of the Novo Group companies.*

Philanthropic purposes

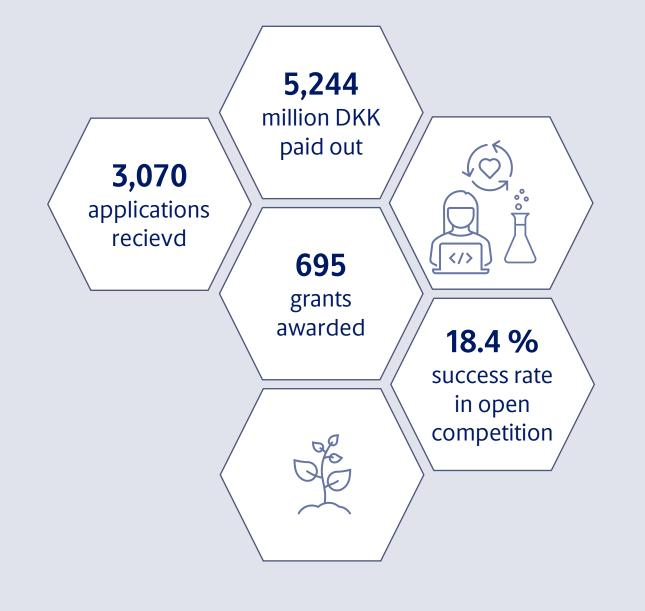
- To support physiological, endocrinological, metabolic and other medical research,
- To support research hospital activities within diabetes in Denmark, and
- To support other scientific as well as humanitarian and social purposes.

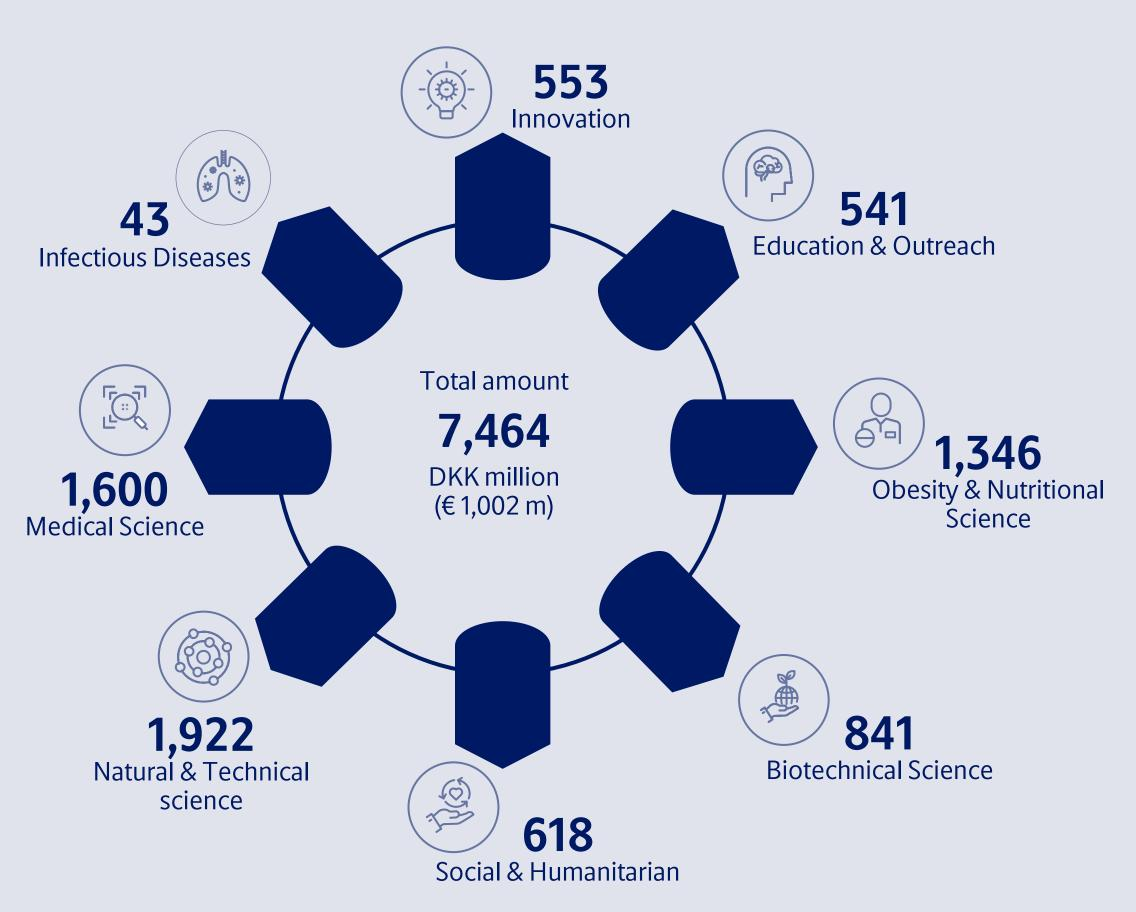
novo nordisk fonden

and the planet

Our vision is to improve people's health and the sustainability of society

Amounts granted in 2022 by grant-giving areas





novo nordisk fonden

Why do we look at Impact?

Impact Assessment Framework: Based on the Logical Impact Model, we conduct three types of analyses



Results



Monitoring our progress

Evaluating our impact

N **Outcomes**



Informing our decisions



novo nordisk foundation

Grant Report



novo nordisk fonden









The data collection process begins with the application



Basic data collected from the Grant Management System

- Gender, age, position, institution affiliation. research team
- Research topic, approach, novelty, interdisciplinary
- Evaluation data; Committees, peer review, scoring

Data collected from reporting systems

- Researchfish; Research oriented initiatives
- Foundgood; Education, Outreach, Social and Humanitarian interventions
- Quantitative and Qualitative output, outcomes and impact measures
- Report training; webinars, videos, written guidelines, help desk

Cloud based data platform API source extract, transform, storage, governance,

- management
- Analytics and system layer
- Users, consumers and data sharing

novo nordisk **fonden**



NNF Dashboard

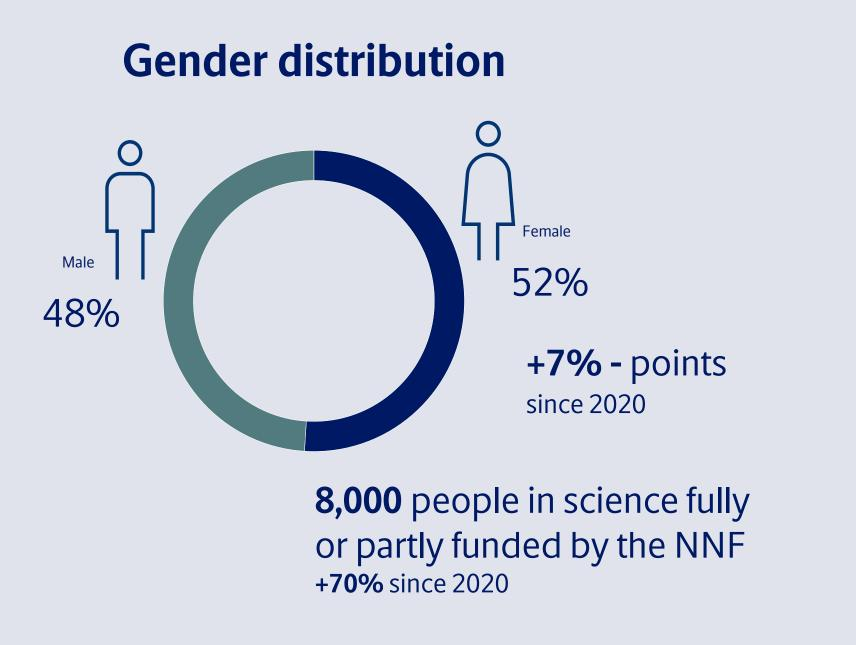


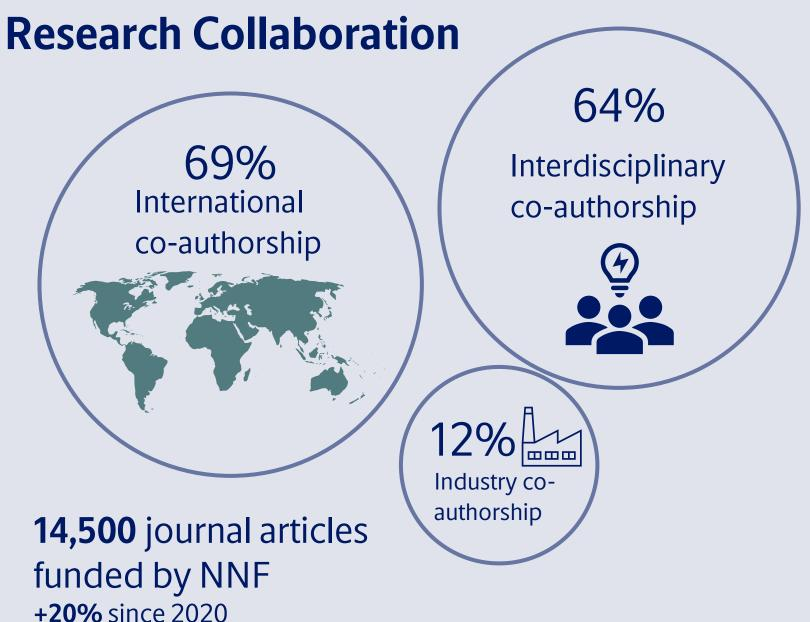
Data visualization

- Internal and external view
- Internal; decision support, monitoring progress, self service for analytics and evaluations
- External; compliance, transparency and data sharing

Visualisation of results

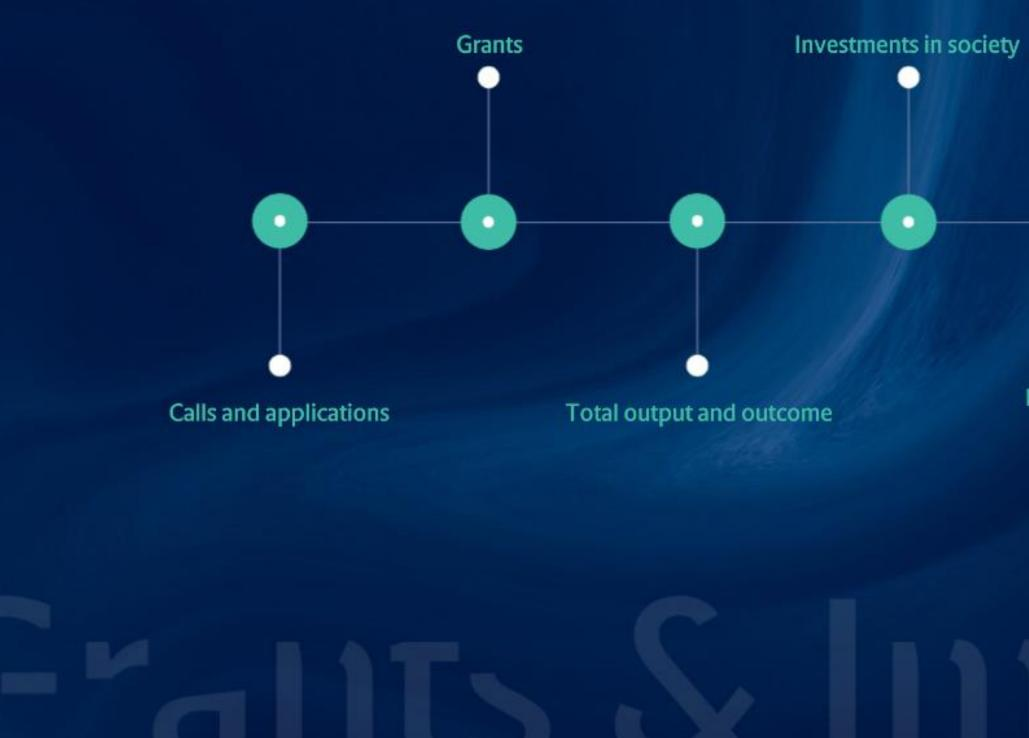
In January 2023, **1.841** grant holders submitted an annual activity reported, providing 49.741 datapoints on output and outcomes





novo nordisk fonden

novo nordisk **fonden**




UN Sustainable **Development Goals**









novo nordisk **fonden**

Thank you

Contacts: Head of Data, Senior Impact Lead Rasmus Lund Jensen rlj@novo.dk